

### **BUXTON RESOURCES LTD (BUX)**

### More magmatic nickel sulphides confirmed at Zanthus

Buxton Resources recently completed a second phase of RC drilling at the Zanthus project in the Fraser Range. A total of six reverse circulation (RC) holes for 1,128m were drilled testing a number of electromagnetic (EM) conductors. The majority of the conductors were explained by graphite or iron sulphide accumulations.

A number of mafic-ultramafic units containing magmatic nickel sulphides were encountered in the drilling, but no economic grades have as yet been defined. Drilling at the Oaktree North prospect reported a nickel sulphide zone of 1m @ 0.11% Ni, 63ppm Cu from 202m (ZRC090) but the conductor tested was likely explained by a graphite horizon intersected at 134-158m. The highest nickel values were reported from drilling of target ZV07 with 7m @ 0.13% Ni from 158m; including 3m @ 0.19% Ni from 162m. The finely disseminated nickel mineralisation encountered further highlights a fertile magmatic system which has the potential to host higher grade mineralisation.

With the prospectivity of the project area further enhanced, Buxton recently completed moving loop electromagnetic (MLEM) surveys and detailed airborne magnetic surveys to generate new targets for drill-testing.

### EM surveys define 7 new conductors for further work

The recently completed ground-based EM survey has identified seven new conductors at Zanthus, with two of these conductors considered to be high-priority targets. Conductors ZM07 and ZM02 have been assigned as priority one targets with moderate to high conductance, which have the potential to be caused by massive sulphide accumulations.

Anomaly ZM07 represents a large conductor (conductance of 850S) modelled at a depth of ~550m which is coincident to a magnetic and gravity anomaly potentially related to an intrusion. Anomaly ZM02 represents a discrete target of high conductance (1000S) modelled at a depth of ~200m below surface. The new conductors are planned to be tested by drilling in the first half of 2015.

### Petrographic analysis confirm early "primary" magmatic Ni-Cu

Petrographic analysis on the mafic and ultramafic rocks recently intersected has confirmed the presence of early "primary" magmatic nickel-copper sulphides at several locations within the project area. Further, more-detailed studies are underway on these areas to better understand the magmatic system and assist in the process of locating potentially economic mineralisation.

### Fraser Range still a good address for nickel

Buxton has highly prospective ground within the Fraser Range which has been further validated by recent drilling and new EM surveys. Further work is now required to locate potential zones of massive sulphide (higher-grade areas). New priority EM conductors will be drill-tested in the New Year.

Buxton has a low market capitalisation of ~\$6m (EV of ~\$4m), and priority targets which could translate to a new nickel-copper discovery. We estimate cash at the end of DecQ to be ~\$1.6m, providing some funding for ongoing exploration. We maintain our Speculative Buy recommendation.

# BUX.asx Speculative Buy

16 Dec 2014 \$0.090

Brief Business Description

Share Price (last):

Junior base metal explorer

**Hartleys Brief Investment Conclusion** 

Base metal explorer in the Fraser Range WA. Drilling has confirmed magmatic nickel sulphides. New EM conductors to be tested in next phase of work. Also has exposure to a high-grade graphite project in WA.

### **Issued Capital**

- ordinary	63.8m
- ITM diluted	64.3m
Market Cap	
- ordinary	\$5.7m
- ITM diluted	\$5.8m
Cash (31 Dec '14e)	\$1.6m
EV	\$4.1m
- fully diluted	\$4.2m

#### **Main Projects**

∠anthus	Base Metals (Ni, Cu)
Widowmaker	Base Metals (Ni, Cu)
Yalbra	Graphite
Dempster	Gold, Nickel
Northampton	Base Metals

### **Board & Management**

Seamus Cornelius (NE Chairman) Eamon Hannon (CEO)

### **Top Shareholders**

National Business Holdings (VU) 13.6% Montezuma Mining Company 3.7%

### Company Address

1st FI, 14-16 Rowland St, Subiaco, WA, 6008



### Author:

Mike Millikan

Resources Analyst

Ph: +61 8 9268 2805

E: mike\_millikan@hartleys.com.au

Hartleys has provided corporate advice within the past 12 months and continues to provide corporate advice to Buxton Resources, for which it has earned fees and continues to earn fees. The analyst has a beneficial interest in BUX shares. See back page for full disclosure.

# **SUMMARY PAGE**

Buxton Resources Limited	Share Price
BUX	\$0.090

# Key Market Information Share Price \$0.090 Market Capitalisation \$6m Net Debt (cash) -\$1.6m Issued Capital 63.8m Issued Capital (fully diluted ITM options) 64.3m Options 19.03m @ A\$0.39

Options 19.03m @ A\$0.39
Issued Capital (fully diluted all options) 82.9m
EV \$4.1m
Valuation N/A
12Mth Price Target N/A

Projects	Interest	Location	Commodity	
Zanthus	100%	WA	Ni, Cu, Fe	
Widowmaker	100%	WA	Ni, Cu	
Yalbra	85%	WA	Graphite	
Dempster	90%	WA	Au, Ni	
Northampton	100%	WA	Base Metals	

Base Metals No JORC resources					
Iron Ore - Ma Inferred	gnetite 103.6	26.5%	Fe	100%	
Graphite Inferred	4.0	16.2%	TGC	85%	

P&L	FY2013F	FY2014F	FY2015F
Net Revenue	na	na	na
Total Costs	na	na	na
EBITDA	na	na	na
Deprec/Amort	na	na	na
EBIT	na	na	na
Net Interest	na	na	na
Pre-Tax Profit	na	na	na
Tax Expense	na	na	na
NPAT	loss	loss	loss
Abnormal Items	na	na	na
Reported Profit	loss	loss	loss

Dec-14
Speculative Buy

Directors	Company Details
Seamus Cornelius (NE Chairman)	1st Fl, 14-16 Rowland St,
Eamon Hannon (CEO)	Subiaco, WA, 6008
Anthony Maslin (NED)	+61 8 9380 6063
Julian Stephens (NED)	
Liu Xing Zhou (NED)	www.buxtonresources.com.au
Stuart Fogarty (NED)	

Top Shareholders	m shs	%	
National Business Holdings (VU) Ltd	8.67	13.6%	
Montezuma Mining Company	2.37	3.7%	
Directors & Management	2.20	3.4%	

### Investment Summary

Exposure to early-stage base metal exploration in the Fraser Range. Multiple drill-ready targets providing strong newsflow and potential for discovery. Portfolio of opportunities including an high-grade graphite project.

Newsflow		Project
Q4 CY14	Graphite resource update - completed	Yalbra
Q4 CY14	Appoints new CEO	
Q4 CY14	Drill-testing EM targets - completed	Zanthus
Q4 CY14	Zanthus drill results - reported	Zanthus
Q4 CY14	Defines new EM targets - reported	Zanthus
Q1 CY15	Zanthus full technical review - underway	Zanthus
H1 CY15	Drill-testing new EM targets - planning	Zanthus

Unpaid Capital	No (m)	\$ (m)	Ave Pr	% Ord	
In The Money (ITM) Options					
30-Jun-14	0.000	0.00	0.00	0%	
30-Jun-15	0.000	0.00	0.00	0%	
30-Jun-16	0.000	0.00	0.00	0%	
30-Jun-17	0.000	0.00	0.00	0%	
Performance Rights	0.500	0.00	0.00	1%	

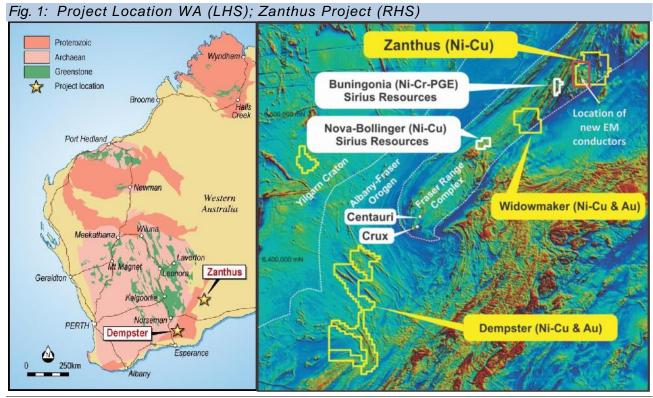
### Comments

Drill-testing priority EM targets in H1 CY15. Leveraged to exploration success/improved market sentiment.

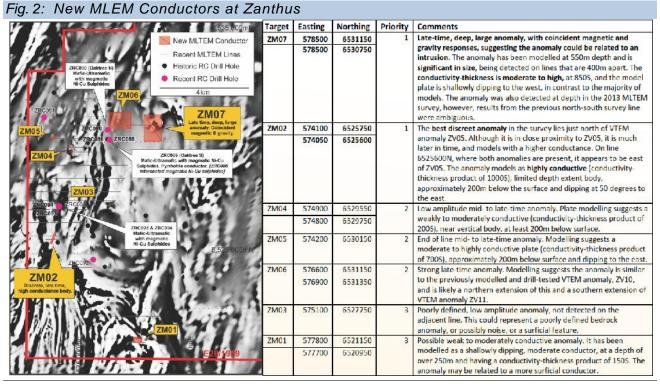
Analyst: Mike Millikan Phone: +61 8 9268 2805

Sources: IRESS, Company Information, Hartleys Research

Last Updated: 16/12/2014



Source: Buxton Resources Limited



Source: Buxton Resources Limited

### **Risks**

Key risks for Buxton include making an economic discovery and obtaining funding for ongoing exploration. Weather, land access, drill rig availability, retaining key people are all risks.

Fig. 3: Key Risks

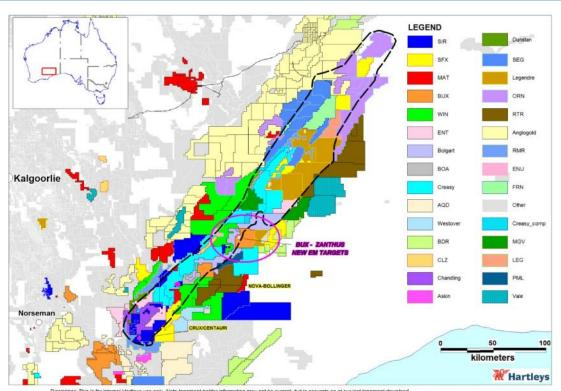
rig. s. Ney Maks			
Assumption	Risk of not realising assumption	Downside risk to share price if assumption is incorrect	Comment
Funding for ongoing exploration	Med	Med-High	We estimate BUX has a current cash position ~\$1.6m. The Company has a number of options to raise additional funds for future exploration, including new equity issuances and potential new joint venture deals. The Company operates under a lean corporate structure (low cost base). The Company is funded for planned exploration.
Discovery Success	Med-High	Low-Med	Though the Company has some good targets this does not guarantee success. BUX's management team has a high level of technical expertise and will now commence a full technical review of data prior to planning the next phase of exploration, which does provide some level of comfort in the program(s) ahead.
Commodity Prices	Med	Med-High	The projects remain highly sensitive to commodity price movements and sentiment. Current exploration focus is nickel, copper and gold.

Conclusion

At this stage we consider the assumptions have a low to high risk of not being achieved. At this stage we have no valuation for BUX, but the Company's extensive project portfolio with high prospectivity and low current market cap, implies the Company is undervalued.

Source: Hartleys Research

Fig. 4: Fraser Range Tenure Map - BUX Ground



Source: Hartleys Research

## HARTLEYS CORPORATE DIRECTORY

### Research

Trent Barnett	Head of Research	+61 8 9268 3052
Mike Millikan	Resources Analyst	+61 8 9268 2805
Scott Williamson	Resources Analyst	+61 8 9268 3045
Simon Andrew	Energy Analyst	+61 8 9268 3020
Alex Mazzega	Jnr Research Analyst	+61 8 9268 2837
Janine Bell	Research Assistant	+61 8 9268 2831

### **Corporate Finance**

Grey Egerton-	Head of Corp Fin.	+61 8 9268 2851
Warburton		
Richard Simpson	Director -Corp. Fin.	+61 8 9268 2824
Paul Fryer	Director-Corp. Fin.	+61 8 9268 2819
Dale Bryan	Director-Corp. Fin.	+61 8 9268 2829
Ben Wale	Snr Mgr-Corp. Fin.	+61 8 9268 3055
Ben Crossing	Snr Mgr – Corp.Fin.	+61 8 9268 3047
Stephen Kite	Snr Mgr- Corp. Fin.	+61 8 9268 3050
Scott Weir	Snr Mgr- Corp. Fin.	+61 8 9268 2821

### **Registered Office**

### Level 6, 141 St Georges TcePostal Address:

 PerthWA
 6000
 GPO Box 2777

 Australia
 Perth WA 6001

 PH:+61 8 9268 2888
 FX: +61 8 9268 2800

 www.hartleys.com.au
 info@hartleys.com.au

Note: personal email addresses of company employees are

structured in the following

manner:firstname\_lastname@hartleys.com.au

### **Hartleys Recommendation Categories**

Buy Share price appreciation anticipated.

Accumulate Share price appreciation anticipated but the risk/reward is not as attractive as a "Buy". Alternatively, for the share price to rise it may be contingent on the outcome of an

uncertain or distant event. Analyst will often indicate a

price level at which it may become a "Buy".

Neutral Take no action. Upside & downside risk/reward is evenly

balanced.

Reduce / It is anticipated to be unlikely that there will be gains over Take profits the investment time horizon but there is a possibility of

some price weakness over that period.

Significant price depreciation anticipated.

Sell Significant price depr No Rating No recommendation.

Speculative Share price could be volatile. While it is anticipated that, Buy on a risk/reward basis, an investment is attractive, there

on a risk/reward basis, an investment is attractive, there is at least one identifiable risk that has a meaningful possibility of occurring, which, if it did occur, could lead to significant share price reduction. Consequently, the

investment is considered high risk.

### **Institutional Sales**

Carrick Ryan	+61 8 9268 2864
Justin Stewart	+61 8 9268 3062
Simon van den Berg	+61 8 9268 2867
Chris Chong	+61 8 9268 2817
Digby Gilmour	+61 8 9268 2814
Jayme Walsh	+61 8 9268 3053

**Wealth Management** Nicola Bond +61 8 9268 2840 **Bradley Booth** +61 8 9268 2873 Adrian Brant +61 8 9268 3065 Nathan Bray +61 8 9268 2874 Sven Burrell +61 8 9268 2847 Simon Casey +61 8 9268 2875 Tony Chien +61 8 9268 2850 Tim Cottee +61 8 9268 3064 **David Cross** +61 8 9268 2860 Nicholas Draper +61 8 9268 2883 John Featherby +61 8 9268 2811 Ben Fleay +61 8 9268 2844 James Gatti +61 8 9268 3025 John Georgiades +61 8 9268 2887 John Goodlad +61 8 9268 2890 Andrew Gribble +61 8 9268 2842 David Hainsworth +61 8 9268 3040 Neil Inglis +61 8 9268 2894 Murray Jacob +61 8 9268 2892 Gavin Lehmann +61 8 9268 2895 Shane Lehmann +61 8 9268 2897 Steven Loxley +61 8 9268 2857 Andrew Macnaughtan +61 8 9268 2898 Scott Metcalf +61 8 9268 2807 **David Michael** +61 8 9268 2835 Damir Mikulic +61 8 9268 3027 Jamie Moullin +61 8 9268 2856 Chris Munro +61 8 9268 2858 Michael Munro +61 8 9268 2820 Ian Parker +61 8 9268 2810 Charlie Ransom +61 8 9268 2868 Brenton Reynolds +61 8 9268 2866 +61 8 9268 2833 Conlie Salvemini David Smyth +61 8 9268 2839 Greg Soudure +61 8 9268 2834 Sonya Soudure +61 8 9268 2865

+61 8 9268 2855

+61 8 9268 3041

Dirk Vanderstruyf

Samuel Williams

### Disclaimer/Disclosure

The author of this publication, Hartleys Limited ABN 33 104 195 057 ("Hartleys"), its Directors and their Associates from time to time may hold shares in the security/securities mentioned in this Research document and therefore may benefit from any increase in the price of those securities. Hartleys and its Advisers may earn brokerage, fees, commissions, other benefits or advantages as a result of a transaction arising from any advice mentioned in publications to clients.

Hartleys has completed a capital raising in the past 12 months for Buxton Resources Limited ("Buxton") for which it has earned fees. Hartleys has provided corporate advice within the past 12 months and continues to provide corporate advice to Buxton, for which it has earned fees and continues to earn fees.

Any financial product advice contained in this document is unsolicited general information only. Do not act on this advice without first consulting your investment adviser to determine whether the advice is appropriate for your investment objectives, financial situation and particular needs. Hartleys believes that any information or advice (including any financial product advice) contained in this document is accurate when issued. Hartleys however, does not warrant its accuracy or reliability. Hartleys, its officers, agents and employees exclude all liability whatsoever, in negligence or otherwise, for any loss or damage relating to this document to the full extent permitted by law.